LF Edge Akraino Project Presentation

Ike Alisson LF Edge Akraino TSC member & LF Edge Akraino Documentation Sub-committee TSC Chair November 24th, 2021



Table of Contents

1. LF Edge Akraino Project

- 1.1 Akraino Overview
- 1.1.1. LF Edge TAC Stage 3 Project
- 1.1.2 Akraino Integration Projects (Blueprints-BPs) Lifecycle and Review Phases
- 1.1.3 Akraino BPs Rel. 5 and Rel. 4 Overview
- 1.1.4 Akraino Analytics and Performance Metrics example
- 1.1.5 Akraino TSC Sub-committees
- 1.1.5.1 Akraino Security, SW Validation (BluVal Blueprint Validation) & API Sub-committees
- 1.1.5.2 Akraino IoT Area
- 2. LF Edge Akraino Contact for future inquiries and information





1.1. LF Edge Akraino Project Overview

- 20 < Blueprints (aka Integration Projects), BPs Proposals & Development Projects
 - set of Open Infrastructures & Application Blueprints (BPs)
- Coordination & Co-operation with Multiple Upstream Open Source Communities/SDOs as:
 - Airship,
 - LFN Anuket
 - OpenStack,
 - ONAP, - ETSI MEC,
 - GSMA,
 - TIP,
 - CNCF
 - O-RAN

Objective: To deliver a fully integrated stack

Development of Edge Applications Develop Edge applications and create an app/VNF ecosystem Development of Edge Middleware & API Development of Edge API, Middleware, SDKs 🔨 AKRAINO Cross Platform ሰሰት Interoperability (3rd party Clouds) Fully Integrated Open · Fully integrated Edge Edge Stack blueprints Edge Stack Life Cycle -CI/CD & Tooling Upstream collaboration ISG MEC **ETSI** World Class Standards Deploy third party services such as Or use built in tools Kubernetes CloudFoundry Terraform **OpenStack SDk** Horizon Web U **Bare Metal Virtual Machines** Containers Shared networking and storage resources 🔁 openstack.

What is Akraino? Everything About Edge – Akraino is the Edge Project

1.1.1 LF Edge Akraino Project Overview: LF Edge TAC Stage 3 Project

- LF Edge Stages Definitions & Expectations Every Foundation Project has an associated Maturity Level, as voted on under the approved Project Lifecycle Document (PLD) Process.
- Projects of all maturities have access to Foundation Resources.

 Stage 3: Impact Stage ('Top-Level') Definition
 Projects that have reached their Growth Goals and are now on a Self-sustaining Cycle of Development, Maintenance, and Long-term Support.

Impact Stage projects are widely used in Production Environments and have Large, Well-established Project Communities with a number of Contributors from at least two (2) Organizations.

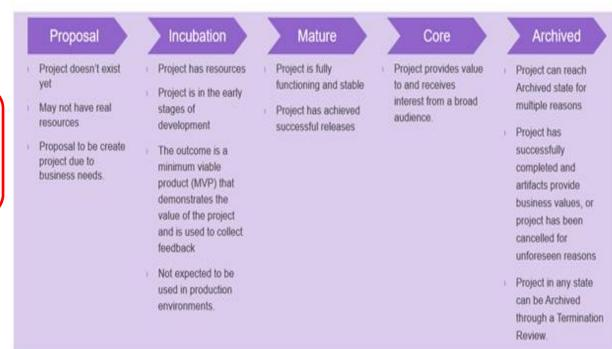




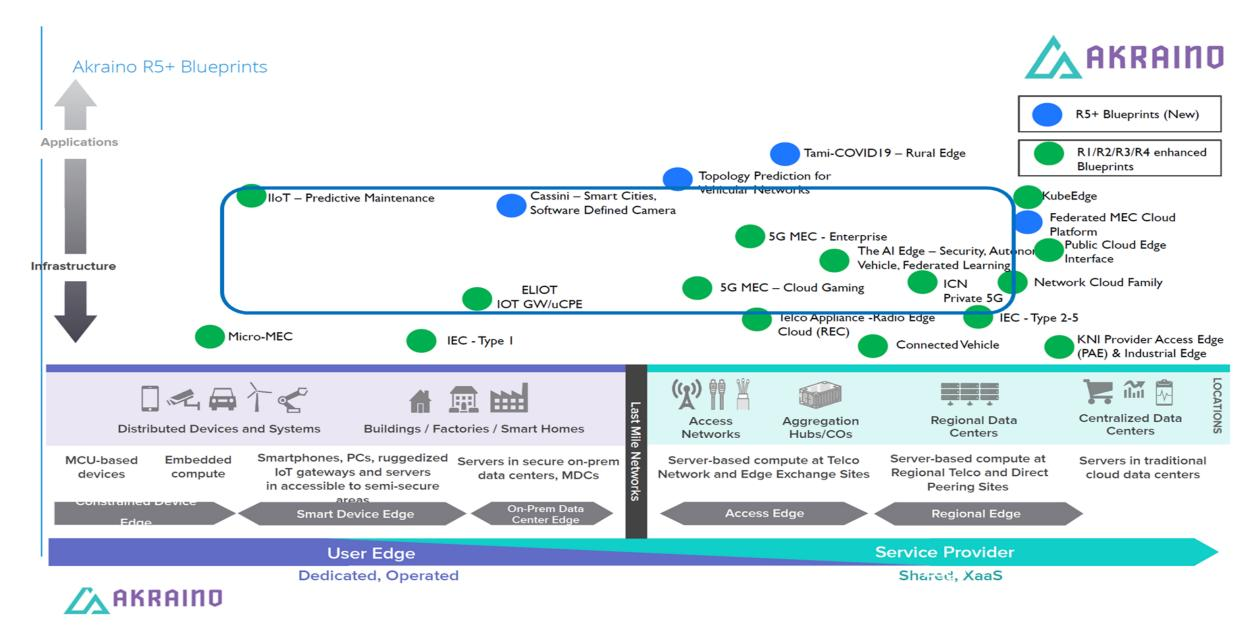
1.1.2 Akraino Project (Blueprint) Lifecycle States and Reviews phases

- Five (5) states that Projects goes through.
- A Project Lifecycle may **extend across** Multiple Projects and Akraino Releases.
- The Procedure of moving from one(1) State to the next one is independent from the Akraino Release
 Lifecycle and the pace depends on each individual Project.
- In order to effectively review Project progress, four (4)
 Reviews are built-in to the Project Lifecycle, namely,
 - 1. Proposal,
 - 2. Incubation,
 - 3. Mature,
 - 4. Core
 - 5. Archived





1.1.3 LF Edge Akraino Project Overview - R5 & R4 BPs



1.1. 4 LF Edge Akraino Project Analytics - Commits by Contributors and Companies - 1

All Projects > Linux Foundation Edge > Akraino (beta) > Technical Trends > Summary				All Projects > Linux Foundation Edge > Akraino (beta) > Technical Trends > Summary								
Copy Short URL	Jump To Sections	Within This Page :	Sourc	e Contro	ol 🗸	Select Time Range (Last 90 Days)	Copy Short URL	Jump To Sections	Within This Page :	Source Co	ontrol 🗸	Select Time Range (Last 90 Days)
URCE CONTROL												
Commits							PULL REQUESTS / CHANGESET	rs				
o Overview							Gerrit GitHub					
						Select Time Range (Last 90 Days)	do to overview					
RCE CONTROL									Top 10 Contributors By Cha	angesets	View All	Top 10 Organizations By Changesets View
ommits o Overview								76 📈	NAME	CHANGESETS	%	^
		Top 10 Contributors By	Commits	(View All	Top 10 Organizations By Commits View All		Changesets	Todd Malsbary	48	63.16%	
<u> </u>	26K 🔨	NAME	LINES OF CODE	COMMITS	%	h				10	00.1070	
	Code Changed	Todd Malsbary	13.44K	25	33.39%				Kuralamudhan Ra	11	14.47%	
		Kuralamudhan R	7.08K	11	17.60%			1	ashvin.p-REDACTE	5	6.58%	76
		Eric Ball	144	5	0.36%	49	O Time To Merge	27 Open Changesets	Le Yao	2	2.63%	Changesets
49 🔨	10 🔨	ashgit301	40	2	0.10%	Commits			Patryk Strusiewicz	2	2.63%	
Commits	Contributors	Le Yao	2.34K	2	5.80%							
		Trevor Tao	4	1	0.01%				Andrew Grimberg	1	1.32%	
	5 Repositories	Anil Shashikumar	8	1	0.02%	 Intel Corporation The Linux Foundation Unknown OpenDaylight Project, Inc. Arm Limited 		160 Approved Changesets	Anil Shashikumar	1	1.32%	Intel Corporation
1 No Of Sub Projects		Andrew Grimberg	24	1	0.06%				Asif Mehmood	1	1.32%	The Linux Foundation Mobica Ltd Jeju National University
		palaniap	8.83K	1	21.94%						10270	OpenDaylight Project, Inc.
	AKRAIN	D					Time To First Review		Eric Ball	1	1.32%	\checkmark

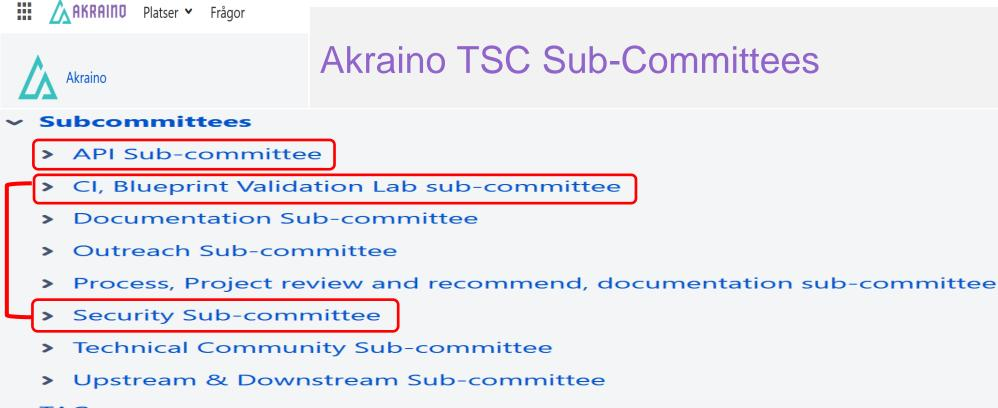
7

1.1.4 LF Edge Akraino Project Analytics - Commits by Contributors and Companies - 2

All Projects > Linux Foundation	n Edge > Akraino (beta) > Technical Trends >	Summary	All Projects > Linux Foundation	n Edge > Akraino (beta) >	Technical Trends > Sum	nmary			
Copy Short URL Jump	o Sections Within This Page : Source Control V	Select Time Range (Last 90 Days)	Get Short URL	Jump To S	ections Within This Page :	Source Control 🗸		Select 1	Time Range (Last 6 Months)
SOURCE CONTROL			SOURCE CONTROL						
Commits			Commits						
Go To Overview SOURCE CONTROL			Go To Overview						
Commits Go To Overview					Top 10 Contributors By Co	ommits (View All	Top 10 Organizations By Commits	View All
<u> </u>	Top 10 Contributors By Commits View All	Top 10 Companies By Commits View All		61K _/	NAME	LINES OF CODE COMMITS	*		
	LINES OF NAME CODE COMMITS %		Lines Of Coc	ie Changed	arvindpatel	12.12K 64	8.62%		
41.38K	arvindpatel 12.12K 64 29.2				Kuralamudhan R	8.69K 27	6.18%	252	
	Ricardo Noriega 5.62K 18 13.5	161		\sim	Xinhui Li	83.20K 23	59.17%	252 Commits	
M	khemendra kum 5.10K 11 12.3	Commits	252 Commits	22 Contributors	Ricardo Noriega	5.86K 22	4.17%		
161 21 Commits Contributors	Todd Malsbary 955 10 2.3				Todd Malsbary	1.04K 19	0.74%		
	Gaurav Agrawal 14.19K 7 34.3						1701	Huawei Technologies	i Co., Ltd.
	Kuralamudhan R 367 7 0.89	Huawei Technologies Co., Ltd. Red Hat Intel Corporation AT&T Services, Inc.			khemendra kum	6.74K 17	4.79%	 Intel Corporation AT&T Services, Inc. 	
~ ~	Oleg Berzin 1.24K 5 3.00	Equinix O The Linux Foundation Salesforce.com O ARM	\sim	\sim	Srinivasan Selvam	3.28K 12	2.33%	The Linux Foundation	n 🥚 Equinix 🔴 ARM
1 19 No Of Sub Projects Repositories	Srinivasan Selvam 505 3 1.22	China Mobile Communication Company Ltd	1 No Of Sub Projects	21 Repositories	Yao Le	1.72K 9	1.22%	Others	
					Course Aaroual	14104 7	10.00%		^



1.1.5 Akraino Project TSC Sub-committees



- TAC
- TAC Level Activities





The State of Enterprise Open Source

The State of

Enterprise Open Source

A Red Hat® Report

In a stand-out finding of interest to our Telco Customers, 95% of respondents from the Telecommunications Industry report using Open Source.

The high-level takeaway of the report is that: "using Open Source SW across all Industries is no longer principally about making best use of IT Budgets.

Lower Cost of Ownership has fallen off the top spot and now sits in sixth (6th) position.

Today, the Strategic Benefits of using Open Source are valued more, including:

Top benefits of using enterprise open source

- 1. Higher quality software 35%
- 2. Access to latest innovations 33%

EMEA

- 3. Better security 30%
- 4. Ability to safely leverage open source technologies 30%

Top benefits of using enterprise open source

ι	J		S	;	_
_	-	•	-		•

35% Higher quality software

33% Access to latest innovations

32% Ability to safely leverage open source technologies

35% Higher quality software

33% Access to latest innovations

31% Better security APAC

38% Higher quality software

33% Access to latest innovations

30% Trusted by smartest software engineers

30%

Ability to safely leverage open source technologies

LATAM

35% Better security

34% Higher quality software

32% Ability to safely leverage open source technologies



Akraino Edge Stack Security Sub-Committee

September 24, 2021

Daniil Egranov Security Sub-Committee Co-Chair, Akraino

Randy Stricklin Security Sub-Committee Chair, Akraino



Akraino Security Team 2021 Accomplishments

- Automated Lynis, Vuls and Kube-Hunter Log Output Pass/Fail Analysis
- > Lynis Reviewed Required Tests
 - Formalized and Documented Lynis Incubation vs Maturity Requirements
- > Platform Security for Akraino Blueprints
 - > Arm
 - > x86
- > Release 4 and 5 Blueprint Reviews



Akraino Security Team Future Plans

- > Develop Minimum OS Version Support Document
 - > Ubuntu, CentOS, RHEL CoreOS, Debian
- > Develop Minimum Security Tool Version Support Document
 - > Lynis, Vuls, Kube-Hunter, and OVAL (Vuls) database
- > BluVal (Blueprint Validation):
 - Integrate Automated Lynis, Vuls and Kube-Hunter Pass/Fail
 - > Enforce minimum versions of Vuls, Lynis and Kube-Hunter
- Version 1.0 Platform Security Whitepaper
- > Investigate using LFX Security





The Standards People

ETSI MEC Update of the collaborations with OpenSource, with special focus on LF Edge Akraino

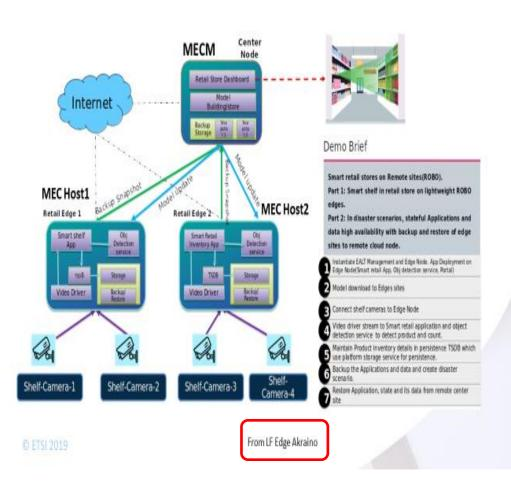
Presented by: Jane Shen, VP of Technology Strategy, Mavenir Technical Expert, ETSI MEC ISG

© ETSI 2021

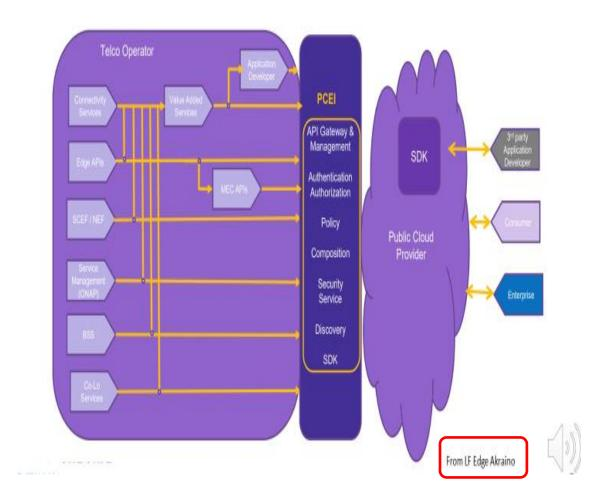
15.11.2021



Enterprise Application on Lightweight 5G Telco Edge Use Case



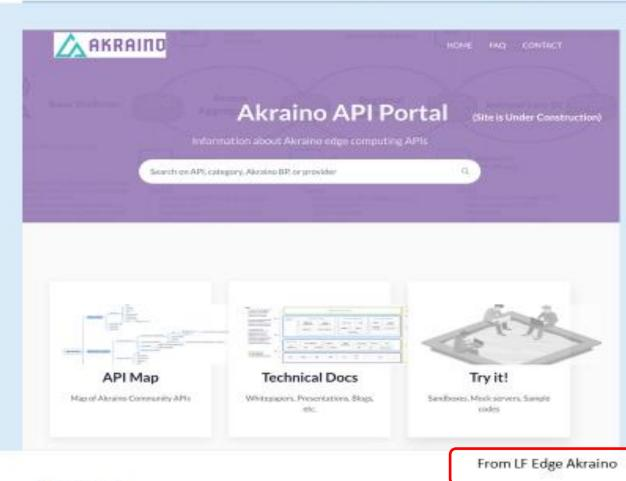
Public Cloud Edge Interfacing (PCEI) Blueprint Projects





An API Portal For Edge Developers





- An API info hub of Akraino projects
- Cross reference with other relevant API information sites, e.g. ETSI MEC wiki, forge.etsi.org etc.
- Highlight API offerings from Akraino projects

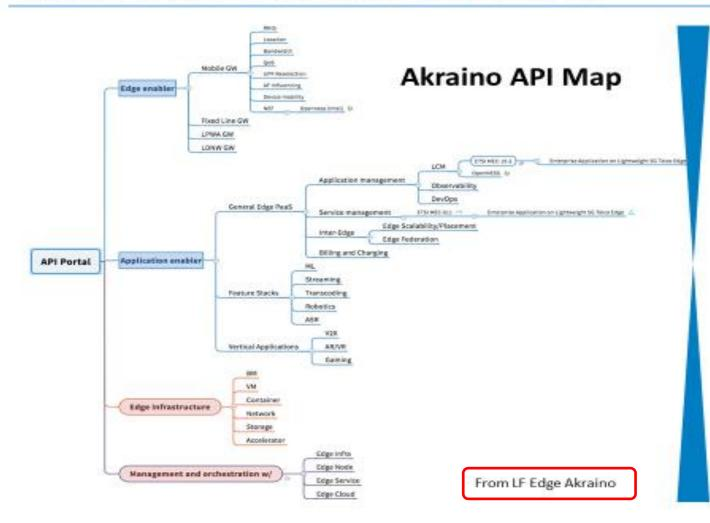
https://apiportal.Akraino.org

@ ETSI 2021





An API Map For Akraino Project APIs



ETSI MEC DECODE

Summarized by Walter Featherstone

Group Spec (GS)	GS Version	Service Name	apiNamo		
MEC-010-2	2.1.1	Application lifecycle, rules & req management (Mm1 & Mm3)	app_pkgm app_kcm granting		
	2.1.3		app_pkgm app_fcm granting		
MEC-011	1.1.1	impi			
	2.1.1	Platform Application Enablement (Mp1)	mec_epp_support		
	2.1.2		mec_app_support mec_service_mgm		
MEC-012	1.1.1	RNIS	rni		
	2.1.1		rni		
MEC-013	1.1.1	Location Service	location		
	2.1.1		location		
MEC-034	1.1.1	UE Identity Service	LLI .		
MEC-015	1.1.1	BanchWidth Management (BWM) service	bwm		
	2.1.1	BandWidth Management (BWM) service	bwm		
		and Multi-access Traffic Steering (MTS) service	mts		
MEC-016	1.1.1	UE App (Mtr2)	phot2		
	2.1.1		1002		
	2.7.1	Device App (Mx2)	dev_app		
MEC-021	2.1.1	App Mobility Service (Interface)	amsi		
MEC-028	2.1.1	WLAN Access Information Service	wis A		
MEC-029	2.1.1	Fixed Access Information Service	fair of the		
MEC-030	2.1.1	V2x Information Service	vis 200		
MEC-033	2.0.2	IOT API	lot /		

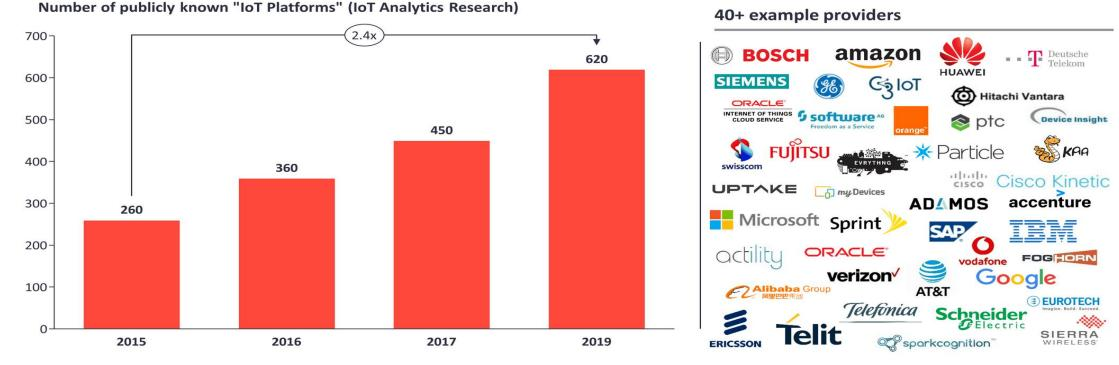


IoT Platforms Competitive Landscape & Database 2020

Database of 600+ IoT Platforms



Number of publicly known "IoT Platforms" (2015-2019)



Source(s): IoT Analytics Research

IoT Platforms Competitive Landscape & Database 2020

10T ANALYTICS



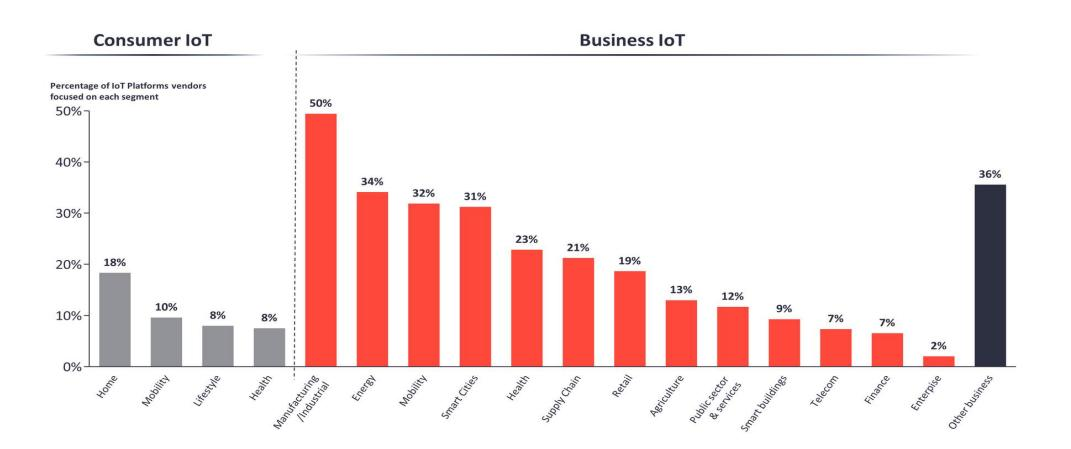
Copyright © 2019 by www.iot-analytics.com All rights reserved

Insights that empower you to understand IoT markets

Meta analysis of all 600+ platforms



Number of Identified IoT Platforms – By industry (Dec 2019)



Note: Percentages do not add up to 100% as most companies focus on several segments Source: IoT Analytics 2020 List of IoT Platform Companies, n=620

IoT Platforms Competitive Landscape & Database 2020

2 IOT ANALYTICS



Copyright © 2019 by www.iot-analytics.com All rights reserved

https://wiki.akraino.org/display/AK/IoT+Area

🗰 🏠 AKRAINO Platser 🖌 Personer Frågor

Akraino Integration Projects (Blueprints)

Approved blueprints

• AI/ML and AR/VR applications at Edge

> Edge Video Processing

- > Integrated Edge Cloud (IEC) Blueprint Family
- > Kubernetes-Native Infrastructure (KNI) Blueprint |
- > MicroMEC
- > Network Cloud Blueprint Family
- StarlingX Far Edge Distributed Cloud
- > Telco Appliance Blueprint Family
- Time-Critical Edge Compute
- > Integrated Cloud Native NFV/App stack family (S
- > The AI Edge Blueprint Family
- > 5G MEC System Blueprint Family
- > Public Cloud Edge Interface (PCEI) Blueprint Fami
- > KubeEdge Edge Service Blueprint
- ✓ IoT Area

 - > ELIOT: Edge Lightweight and IoT Blueprint Fam
 - > IIoT at the Smart Device Edge (family)
 - > oneM2M IoT Service Layer (SL) Platform
 - > Project Cassini IoT and Infrastructure Edge Blu

<<

Kalendrar	Skapa ····		Sök	Q	0
^	Dashboard / / Approved blueprints 🚡 🖉	Redigera	✿ Spara till senare	• <u>B</u> evakar	≪ <u>D</u> ela
	IoT Area		\		
	Skapad av Tina Tsou, senast ändrad av Ike Alisson den sep 07, 2021				
	Blueprint Families				
	ELIOT: Edge Lightweight and IoT Blueprint Family				
	IIoT at the Smart Device Edge (family)				
	oneM2M IoT Service Layer (SL) Platform				
	Project Cassini - IoT and Infrastructure Edge Blueprint	Family			
1					

Security

PARSEC, the opensource CNCF project has been adopted for edge deployments as it offers a common API that abstracts secure roots of trust which are required to protect devices outside of the datacenter. This enables the cloud native principle of being able to freely move your applications from one platform to another while maintaining level of security that was not possible in the past.

Building on this abstraction, PARSEC can mediate access to hardware security primitives and create isolated key stores for a multi-tenancy environment.

Starting your project with the right platform for security will accelerate your deployments and scale.

Come read about Parsec at: https://parallaxsecond.github.io/parsec-book

And talk to the experts during our weekly community calls (see github).

Or join us on the CNCF slack channel: https://cloud-native.slack.com

20

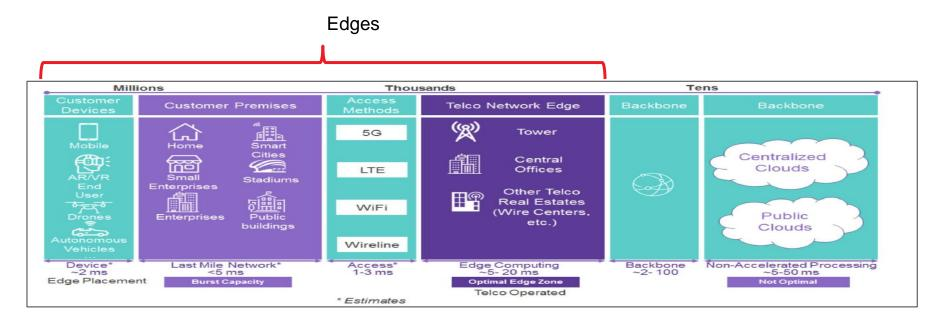
ELIOT – Overview

ELIOT is project under Akraino approved blueprint family. It intends to develop a fully integrated edge network infrastructure and running edge computing applications on lightweight Edge Nodes.

ELIOT targets on making the edge node a lightweight software stack which can be deployed on resource constraint edge devices like IOT-Gateway and uCPE, by leveraging lightweight OS, container running environment and container orchestration applications.

ELIOT BP family target 2 use case:

- IoT gateway
- SD-WAN, WAN edge, uCPE



ELIOT target edge

Akraino Blueprint: Smart Cities

The purpose of Smart Cities blueprint is to provide edge computing platform base on Arm Soc, Improve deployment flexibility and security in the edge computing. The high-level relationship between the functional domains is shown in the figure below:

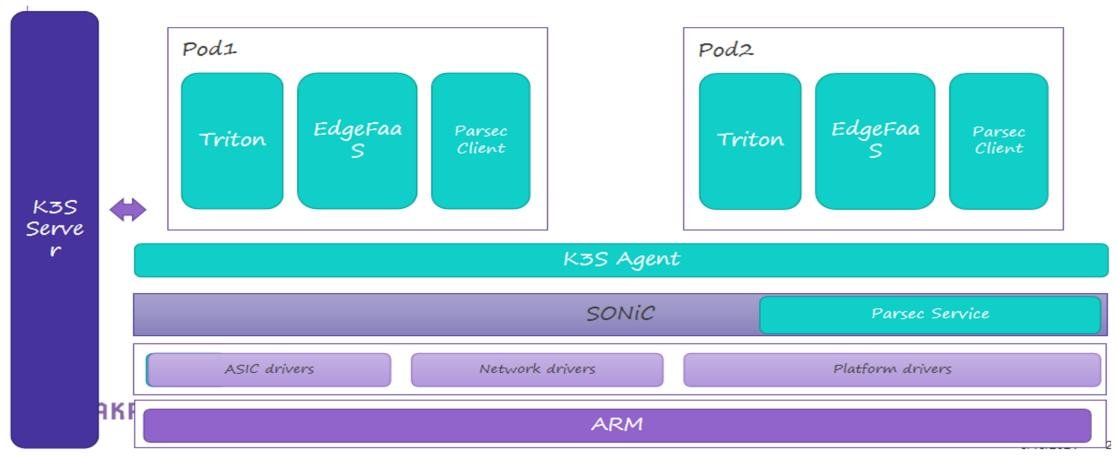


Figure 1. Smart Cities Functional Domains.



```
    AKRAIIIO Platser 

            Personer Frågor Kalendrar
            SG MEC System Blueprint Family
```

- > Public Cloud Edge Interface (PCEI) Blueprint Family
- > KubeEdge Edge Service Blueprint
- 🔷 🗸 🖌 🖌
 - > ELIOT: Edge Lightweight and IoT Blueprint Family
 - > IIoT at the Smart Device Edge (family)
 - ✓ oneM2M IoT Service Layer (SL) Platform
 - 3GPP 5G HMTC (High Performance Machine Type Communication) SST (5

Skapa

- oneM2M Cloud Vendor Independent & ETSI MEC support
- oneM2M IoT SL and AI/ML use
- oneM2M IoT SL and CIM NGSI-LD (Context Information Management $\ensuremath{\mathsf{N}\varepsilon}$
- oneM2M IoT SL Architecture
- oneM2M IoT SL Common Service Functions (CSFs) (applied to all IoT Dor
- oneM2M IoT SL pre-integrated with 5G (3GPP) Specifications for cIoT & !
- oneM2M IoT SL Release Roadmap
- oneM2M Semantic enablement and ASD (Advanced Semantic Discovery)
- oneM2M Test Suite Structure (TSS) and Test Purposes
- oneM2M Use Cases (UCs) and SAREF (Smart Applications REFerence) Ont

OPC UA Standard IEC 62 541 for Open Platform Communication Unified

- > Project Cassini IoT and Infrastructure Edge Blueprint Family
- > Tami COVID-19 Blueprint Family

Dashboard /... / IoT Area

6

🗶 <u>R</u>edigera 🛛 🛧 Sparad <u>f</u>eller senare





oneM2M IoT Service Layer (SL) Platform

Skapad av Ike Alisson, senast ändrad den sep 04, 2021

oneM2M Overview

The oneM2M Global Organization creates Technical Specifications (TSs) to ensure that Machine-to-Machine (M2M) Communications can effectively operate on a Worldwide scale.

Seven (7) of the World's leading Information and Communications Technology (ICT) Standards Development Organizations (SDOs) launched in July 2012 a new Global Organization to ensure the most efficient Deployment of Machine-to-Machine (M2M) Communications Systems.

The new organization, called **<u>oneM2M</u>**, develops specifications to ensure the Global Functionality of M2M allowing a range of Industries to effectively take advantage of the benefits of this emerging Technology.

The seven (7) majors ICT SDO founders of oneM2M are:

- The European Telecommunications Standards Institute (ETSI), Europe
- The Association of Radio Industries and Businesses (ARIB), Japan
- The Telecommunication Technology Committee (TTC), Japan
- The Alliance for Telecommunications Industry Solutions (ATIS), USA
- The Telecommunications Industry Association (TIA), USA
- The China Communications Standards Association (CCSA), China
- The Telecommunications Technology Association (TTA), Korea

The members of the organization are devoted to developing Technical Specifications and Reports to ensure M2M Devices can successfully communicate on a Global scale.

The oneM2M Standardization work is split in five (5) WG:

🗰 🏡 🗚 🕅 🛛 🖓 🖬 🖌 🖬 🖌 🖌 🖬 🖬 🖌 🖬 🖬 🖬

- ✓ oneM2M IoT Service Layer (SL) Platform
- 3GPP 5G HMTC (High Performance Machine Type (
- oneM2M Cloud Vendor Independent & ETSI MEC s
- oneM2M IoT SL and AI/ML use
- oneM2M IoT SL and CIM NGSI-LD (Context Inform
- oneM2M IoT SL Architecture
- oneM2M IoT SL Common Service Functions (CSFs)
- oneM2M IoT SL pre-integrated with 5G (3GPP) Spe
- oneM2M IoT SL Release Roadmap
- oneM2M Semantic enablement and ASD (Advance
- oneM2M Test Suite Structure (TSS) and Test Purpo:
- oneM2M Use Cases (UCs) and SAREF (Smart Applic

OPC UA Standard IEC 62 541 for Open Platform

- > Project Cassini IoT and Infrastructure Edge Blueprin
- > Tami COVID-19 Blueprint Family
- > Automotive Area
- > Blueprint Proposals
- > Akraino Feature Projects (a.k.a Development Project)
- Point of Delivery (POD)
- > Technical Steering Committee (TSC)
- Shared Community Lab
- > Meeting notes
- Shared links
- > File lists

C Platsverktyg



Skapa

Dashboard /... / oneM2M IoT Service Layer (SL) Platform 🛽 🔓 🦉

🖋 Redigera 🛛 🏠 Spara till senare 🛛 💿 Bevakar 🛛 🔩 😪

Q

OPC UA Standard IEC 62 541 for Open Platform Communication Unified Architecture

Skapad av Ike Alisson, senast ändrad den sep 04, 2021

OPC UA (Open Platform Communication Unified Architecture) provides the necessary infrastructure for interoperability across the Enterprise, from Machine-to-Machine (M2M), Machine-to-Enterprise (M2E) and everything in-between.

The OPC UA was initially released in 2006 - 2008 and has a very broad Market deployment footprint since then. OPC UA specificifies a Platform independent Service-oriented Architecture, that integrates all the functionality of the individual OPC Classic Specifications into one (1) extensible Framework.

OPC UA specifications are stipulated in International Standard IEC 62 541 (https://opcfoundation.org/news/opc-foundation-news/update-iec-62541-opc-ua-published/).

The current version of the OPC UA specification is on 1.04 (22 November 2017). The new version of OPC UA has added Publish/Subscribe in addition to the Client/Server communications infrastructure.

The OPC UA Information Model is a so-called Full Mesh Network based on nodes. The OPC UA Architecure supports two (2) Protocols. This is visible to Application programmers only via changes to the URL. The binary protocol is opc.tcp://Server and http://Server is for Web Service. Otherwise OPC UA works completely transparent to the API.

After the initial release in 1996, the OPC Foundation was created to maintain the Standard. As OPC has been adopted beyond the field of Process Control, the OPC Foundation changed the name to Open Platform Communications in 2011. The change in name reflects the Applications of OPC Technology for Applications in Building Automation, Discrete Manufacturing, Process Control and many others. OPC has also grown beyond its original OLE (Object Linking and Embedding) implementation to include other Data transportation Technologies including Microsoft's .NET Framework, XML, and even the OPC Foundation's binary-encoded TCP format.

The OPC UA Multi-Layered approach accomplishes the original design specification goals of:

- Functional equivalence: all COM OPC Classic specifications are mapped to UA
- Platform independence: from an embedded micro-controller to cloud-based infrastructure
- Secure: encryption, authentication, and auditing
- Extensible: ability to add new features without affecting existing applications
- Comprehensive information modeling: for defining complex information

Functional Equivalence

~

Building on the success of OPC Classic, OPC UA was designed to enhance and surpass the capabilities of the OPC Classic specifications. OPC UA is functionally equivalent to OPC Classic, yet capable of much more:

V

AKRAINO Platser V Personer Frågor Kalendrar











- ✓ oneM2M IoT Service Layer (SL) Platform
 - 3GPP 5G HMTC (High Performance N
 - oneM2M Cloud Vendor Independent
 - oneM2M IoT SL and AI/ML use
 - oneM2M IoT SL and CIM NGSI-LD (C
 - oneM2M IoT SL Architecture
 - oneM2M IoT SL Common Service Fur
 - oneM2M IoT SL pre-integrated with !
 - oneM2M IoT SL Release Roadmap
 - oneM2M Semantic enablement and #
 - oneM2M Test Suite Structure (TSS) ar
 - oneM2M Use Cases (UCs) and SAREF
- OPC UA Standard IEC 62 541 for O
- > Project Cassini IoT and Infrastructure I
- > Tami COVID-19 Blueprint Family



For further information on the OPC UA, please see attached below the OPC UA Open IEC 62 541 (current) Documentation from Jan 2021.

Title	Description	Title	Description	
Part 1: Overview and Concepts	This specification provides a high-level introduction to the Unified Architecture technology covering: More >	Part 11: Historical Access	This specifications describes how data can be archived and retrieved from a Historian/database, covering: More >	Oper
Part 2: Security Model	This specification describes OPC UA Security, covering: Introduction of the security objectives and \underline{More} >	Part 12: Discovery and Global Services	This specification describes how UA products can be discovered and managed on a computer, network infrastructure, or More >	•
Part 3: Address Space Model	This specification provides a detailed description of an address space within an OPC UA Server, for OPC UA Clients to More $\!\!\!>$	Part 13: Aggregates	This specification describes the use of Aggregate functions for UA applications, covering: The concepts of More >	oper
Part 4: Services	This specification is the most important of all OPC UA specifications, covering: The UA Services More $\!\!\!\!\!>$	Part 14: PubSub	This specification defines the OPC Unified Architecture (OPC UA) PubSub communication model. The PubSub communication More >	
Part 5: Information Model	This specification provides a detailed description of how the OPC UA address space, nodes, and references are used to $\rm More>$	Part 15: Safety	The specification "OPC UA Safety" describes services and protocols for the exchange of data using OPC UA mechanisms. More >	
Part 6: Mappings	This specification describes how data and information are transferred between OPC UA Servers and Clients, covering: More >	Part 17: Alias Names	This specification provides a definition of AliasNames functionality. AliasNames provide a manner of configuring and More $>$	
Part 7: Profiles	This specification describes categories of behaviors that OPC UA Servers and Clients can implement, covering: More $\!\!\!>$	Part 19: Dictionary Reference	This specification defines an Information Model of the OPC Unified Architecture. The Information Model describes the More >	
Part 8: Data Access	This specification describes Data Access applications, covering: Overview and concepts of Data Access and More $\!\!\!>$	Part 100: Device Information Model	Companion Specification featuring an Information Model for Devices. The information model specification More >	
Part 9: Alarms and Conditions	This specification describes the Alarms & Conditions applications, covering: Overview and concepts of More $\!\!>$	Part 200: Industrial Automation Model	This specification contains modelling concepts used in industrial automation. Version 1.00 contains modelling concepts More >	
Part 10: Programs	This specification describes Programs and how they can be used in OPC UA applications, covering: Concepts of More >	Errata and Amendments	These documents contain changes to the OPC UA Specifications. These changes may impact interoperability and compliance. More >	
		Specification Release Candidates for Review	These documents are draft and release candidate versions of OPC UA Specifications for member review. Information on how More >	
		OPC UA Companion Specification Template	The companion specification template (OPC 11020) together with guidelines (OPC 11021) can be found here.	

62541 Documentation Release 1.2.0-rc2-44-ge5eba7bd

The open62541 authors

January 06, 2021

1.1.5.1 Akraino IoT Area - 5 (OPC UA IEC 62 541)

2.1 Building the Library

2.1.1 Building with CMake on Ubuntu or Debian

sudo apt-get install git build-essential gcc pkg-config cmake python

enable additional features

sudo apt-get install cmake-curses-gui # for the ccmake graphical interface sudo apt-get install libmbedtls-dev # for encryption support sudo apt-get install check libsubunit-dev # for unit tests sudo apt-get install python-sphinx graphviz # for documentation generation sudo apt-get install python-sphinx-rtd-theme # documentation style

cd open62541 mkdir build cd build cmake .. make

select additional features
ccmake ..
make

build documentation
make doc # html documentation
make doc_pdf # pdf documentation (requires LaTeX)

2.1.2 Building with CMake on Windows

Here we explain the build process for Visual Studio (2013 or newer). To build with MinGW, just replace the compiler selection in the call to CMake.

- · Download and install
 - Python 2.7.x (Python 3.x works as well): https://python.org/downloads
 - CMake: http://www.cmake.org/cmake/resources/software.html
 - Microsoft Visual Studio: https://www.visualstudio.com/products/visual-studio-community-vs

2.3 Building the Examples

Make sure that you can build the shared library as explained in the previous steps. Even easier way to build the examples is to install open62541 in your operating system (see *Installing open62541*).

Then the compiler should automatically find the includes and the shared library.

cp /path-to/examples/tutorial_server_firststeps.c . # copy the example server
gcc -std=c99 -o server tutorial_server_firststeps.c -lopen62541

2.4 Building for specific architectures

The open62541 library can be build for many operating systems and embedded systems. This document shows a small excerpt of already tested architectures. Since the stack is only using the C99 standard, there are many more supported architectures.

A full list of implemented architecture support can be found in the arch folder.

2.4.1 Windows, Linux, MacOS

These architectures are supported by default and are automatically chosen by CMake. Have a look into the previous sections on how to do that.

2.4.2 freeRTOS + LwIP

Credits to @cabralfortiss

This documentation is based on the discussion of the PR https://github.com/open62541/open62541/pull/2511. If you have any doubts, please first check the discussion there.

5

3.2 Prebuilt packages



3.2.1 Pack branches

Github allows you to download a specific branch as .zip package. Just using this .zip package for open62541 will likely fail:

- CMake uses git describe --tags to automatically detect the version string. The .zip package does not include any git information
- Specific options during the build stack require additional git submodules which are not inlined in the .zip

Therefore we provide packaging branches. They have the prefix *pack/* and are automatically updated to match the referenced branch.

Here are some examples:

- pack/master.zip
- pack/1.0.zip

These pack branches have inlined submodules and the version string is hardcoded. If you need to build from source but do not want to use git, use these specific pack versions.

3.2.2 Prebuilt binaries

You can always find prebuilt binaries for every release on our Github Release Page.

Nightly single file releases for Linux and Windows of the last 50 commits can be found here: https://open62541.org/releases/

3.2.3 Debian

Debian packages can be found in our official PPA:

- Daily Builds (based on master branch): https://launchpad.net/~open62541-team/+archive/ubuntu/daily
- Release Builds (starting with Version 0.4): https://launchpad.net/~open62541-team/+archive/ubuntu/ppa

Install them with:

sudo add-apt-repository ppa:open62541-team/ppa sudo apt-get update sudo apt-get install libopen62541-1-dev

3.2.4 Arch

14

Arch packages are available in the AUR:

- Stable Builds: https://aur.archlinux.org/packages/open62541/
- Unstable Builds (current master): https://aur.archlinux.org/packages/open62541-git/
- In order to add custom build options (*Build Options*), you can set the environment variable OPEN62541_CMAKE_FLAGS

Chapter 3. Installing open62541



26





- Frågor Kalendrar
- > Public Cloud Edge Interface (PCEI) Blueprint Family
- > KubeEdge Edge Service Blueprint
- ✓ IoT Area
 - > ELIOT: Edge Lightweight and IoT Blueprint Family
 - > IIoT at the Smart Device Edge (family)
- oneM2M IoT Service Layer (SL) Platform
 - 3GPP 5G HMTC (High Performance Machine Type Communication) SST (5

Skapa

- oneM2M Cloud Vendor Independent & ETSI MEC support
- oneM2M IoT SL and AI/ML use
- oneM2M IoT SL and CIM NGSI-LD (Context Information Management Ne
- oneM2M IoT SL Architecture
- oneM2M IoT SL Common Service Functions (CSFs) (applied to all IoT Dor
- oneM2M IoT SL pre-integrated with 5G (3GPP) Specifications for cloT & §
- oneM2M IoT SL Release Roadmap
- oneM2M Semantic enablement and ASD (Advanced Semantic Discovery)
- oneM2M Test Suite Structure (TSS) and Test Purposes
- oneM2M Use Cases (UCs) and SAREF (Smart Applications REFerence) Ont
- OPC UA Standard IEC 62 541 for Open Platform Communication Unified.
- > Project Cassini IoT and Infrastructure Edge Blueprint Family
- > Tami COVID-19 Blueprint Family

Dashboard / ... / IoT Area **The Sparad feller senare** Redigera O Bevakar < Dela 6 oneM2M IoT Service Layer (SL) Platform



Skapad av Ike Alisson, senast ändrad den sep 04, 2021

oneM2M Overview

The oneM2M Global Organization creates Technical Specifications (TSs) to ensure that Machine-to-Machine (M2M) Communications can effectively operate on a Worldwide scale.

Seven (7) of the World's leading Information and Communications Technology (ICT) Standards Development Organizations (SDOs) launched in July 2012 a new Global Organization to ensure the most efficient Deployment of Machine-to-Machine (M2M) Communications Systems.

The new organization, called **oneM2M**, develops specifications to ensure the Global Functionality of M2M allowing a range of Industries to effectively take advantage of the benefits of this emerging Technology.

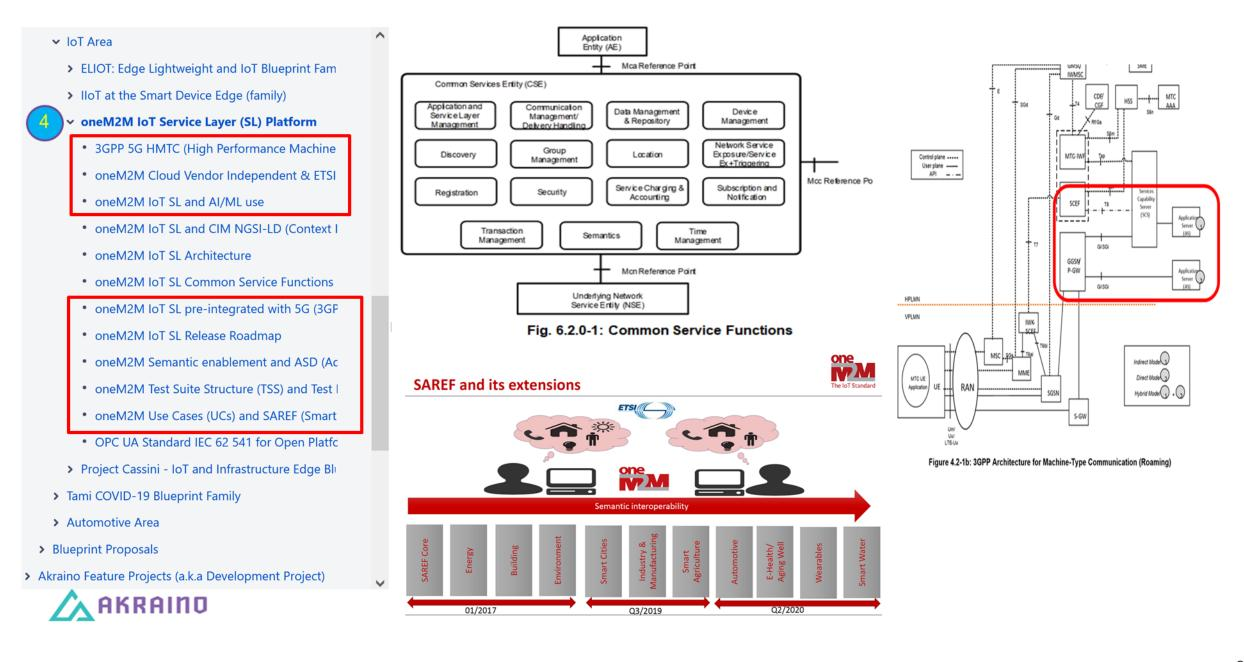
The seven (7) majors ICT SDO founders of oneM2M are:

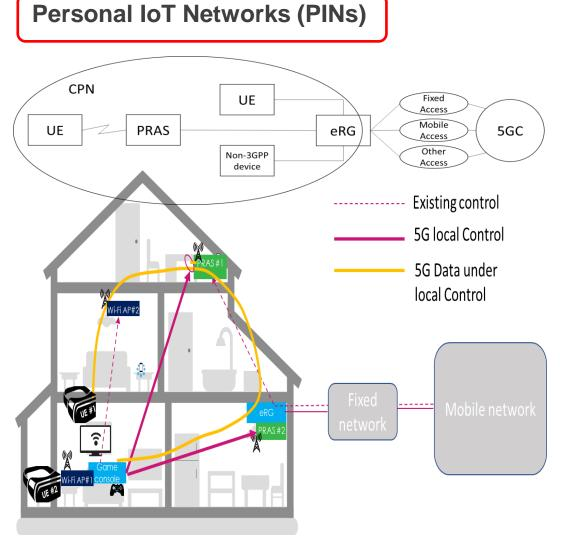
- The European Telecommunications Standards Institute (ETSI), Europe
- The Association of Radio Industries and Businesses (ARIB), Japan
- The Telecommunication Technology Committee (TTC), Japan
- The Alliance for Telecommunications Industry Solutions (ATIS), USA
- The Telecommunications Industry Association (TIA), USA
- The China Communications Standards Association (CCSA), China
- The Telecommunications Technology Association (TTA), Korea

The members of the organization are devoted to developing Technical Specifications and Reports to ensure M2M Devices can successfully communicate on a Global scale.

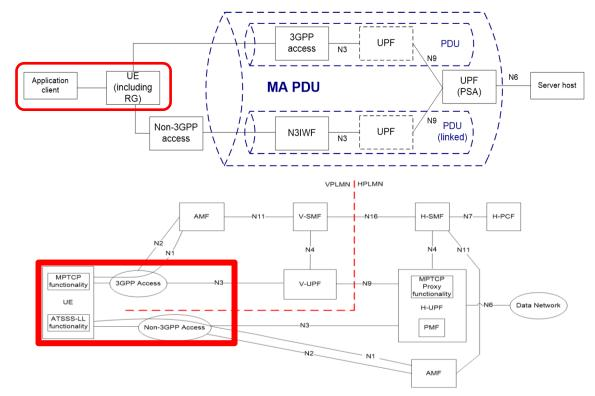
The oneM2M Standardization work is split in five (5) WG:


V











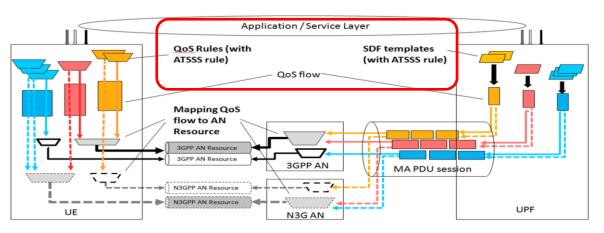


Figure 6.3.1.2-1: The traffic splitting based on the QoS rule (with ATSSS rule)

3GPP RAN Rel-16 progress and Rel-17 potential work areas

July 18, 2019

https://www.3gpp.org/news-events/2058-ran-rel-16-progress-and-rel-17-potential-work-areas

Slide 7

Release 16 progressing towards completion

🔊 5G V2X

- Targeting advanced use cases beyond LTE V2X
- Industrial IoT and URLLC enhancements
 - Adding 5G NR capabilities for full wired Ethernet replacement in factories: Time Sensitive networking, etc... with high reliability
- 5G NR operation in unlicensed bands
 - Includes both Licensed Assisted Access (LAA), as well as Standalone Unlicensed operation
- System improvements and enhancements
 - Positioning
 - MIMO enhancements
 - Power Consumption improvements

7

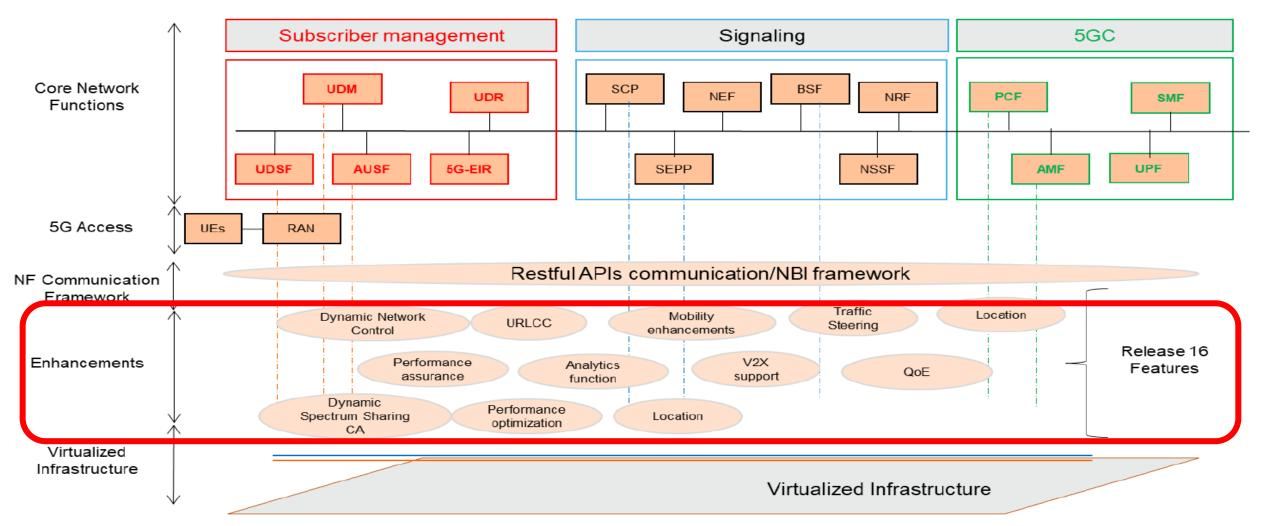


Figure 2-6: Release 16 5G features and enhancements supporting verticals



Redundant User Plane (UP) Paths based on Dual Connectivity

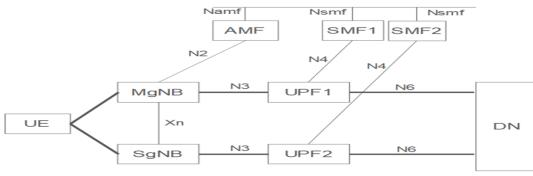
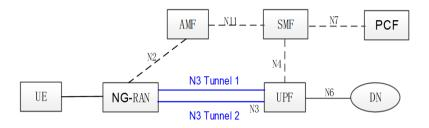
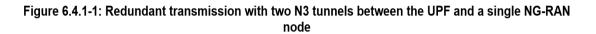


Figure 6.1.1-2: Solution architecture





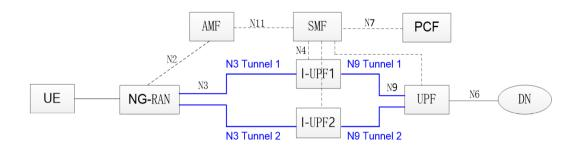


Figure 6.4.1-2 Two N3 and N9 tunnels between NG-RAN and UPF for redundant transmission

Static approach:

This applies to both IP and Ethernet PDU sessions. The solution is illustrated in the Figure below:

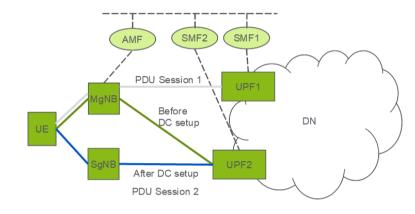
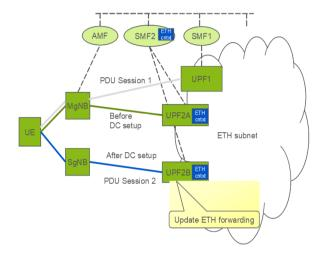


Figure 6.1.1-3: Static UPF selection

Dynamic approach:

This applies to Ethernet PDU Sessions. The solution is illustrated in the Figure below:



🔨 AKRAINO

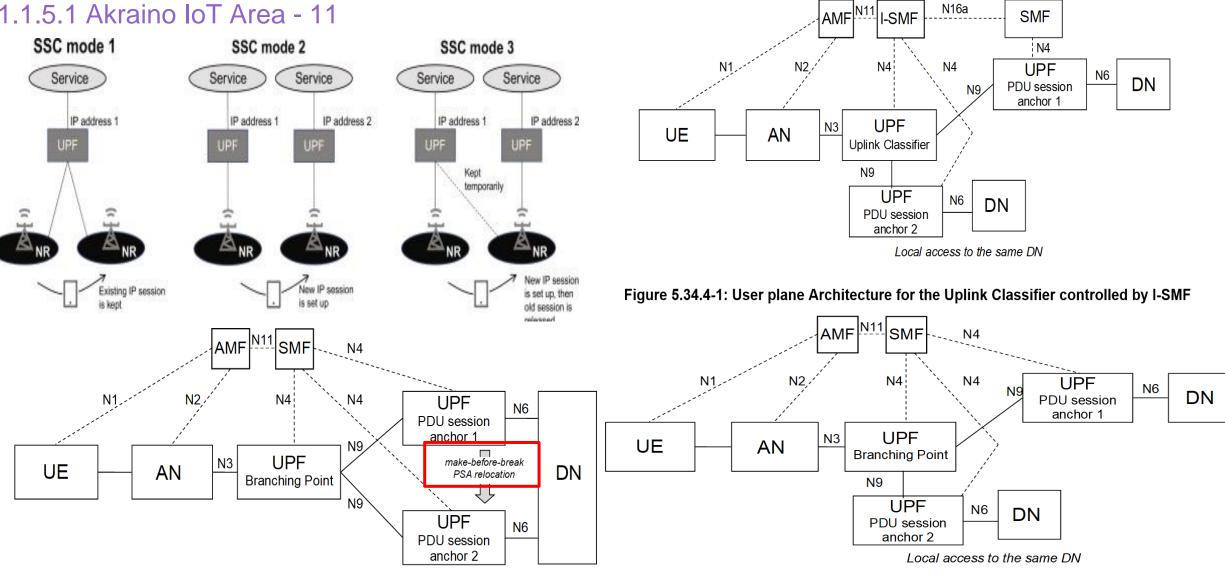


Figure 5.6.4.3-1: Multi-homed PDU Session: service continuity case

Figure 5.6.4.3-2: Multi-homed PDU Session: local access to same DN

🔨 AKRAINO

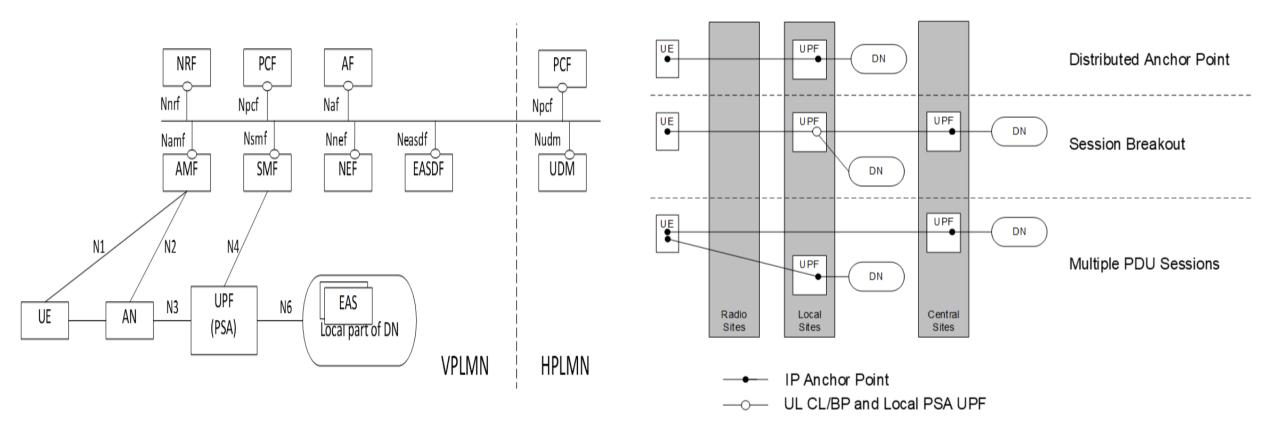
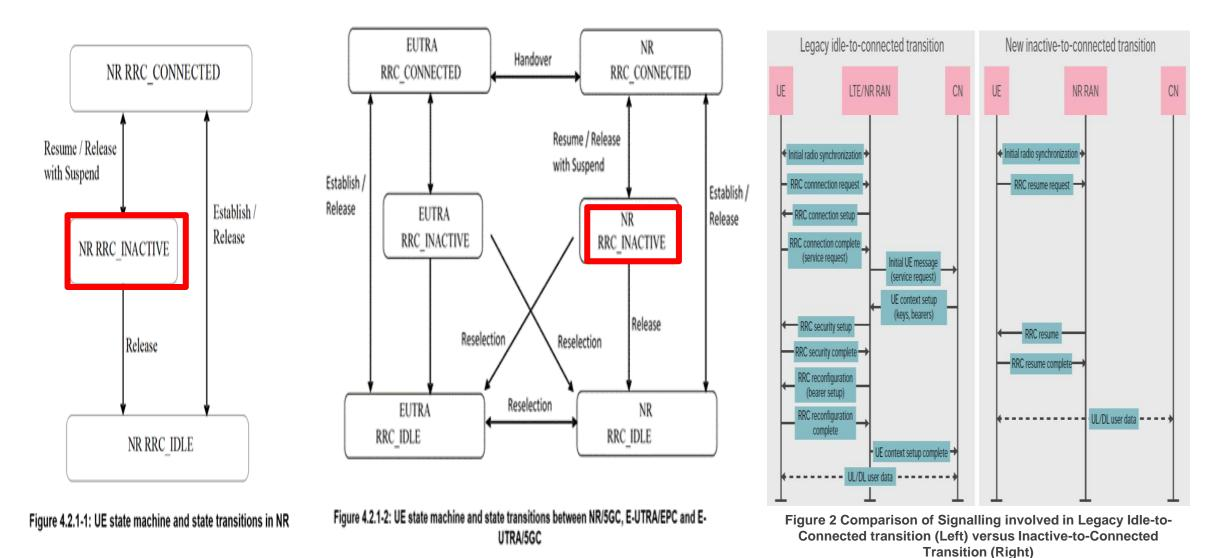


Figure 4.2-4: 5GS providing access to EAS without UL CL/BP for LBO roaming scenario



1.1.5.1 Akraino IoT Area - 13 3GPP 5G System Idle Inactive Connected UE states





This is a Non-binding Permanent Reference Document of the GSMA

The OPG believes that, for Operators to develop a Federated Edge Computing Platform such as the OP, Requirements must be enforceable in Contracts by a Published Set of Standards.

To this end, the OPG proposes selecting ETSI ISG MEC and 3GPP to provide a Standard Reference for an Edge Service End to End (E2E) definition.

We note that 3GPP EDGEAPP Architecture and ETSI ISG MEC Architecture could complement each other in a way that is acceptable to OPG:

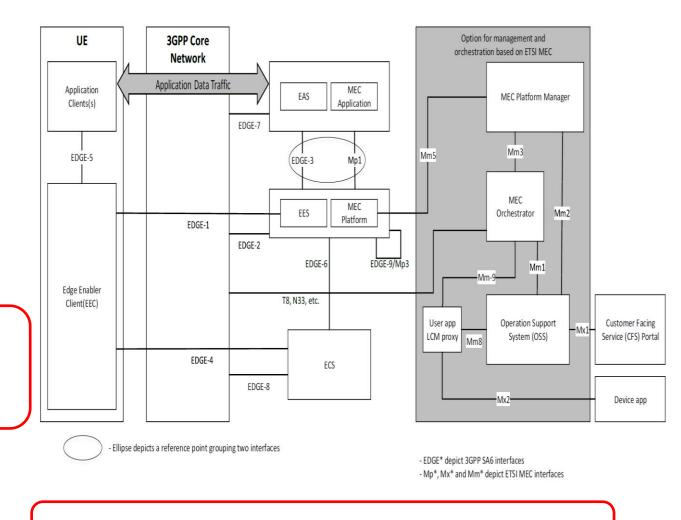
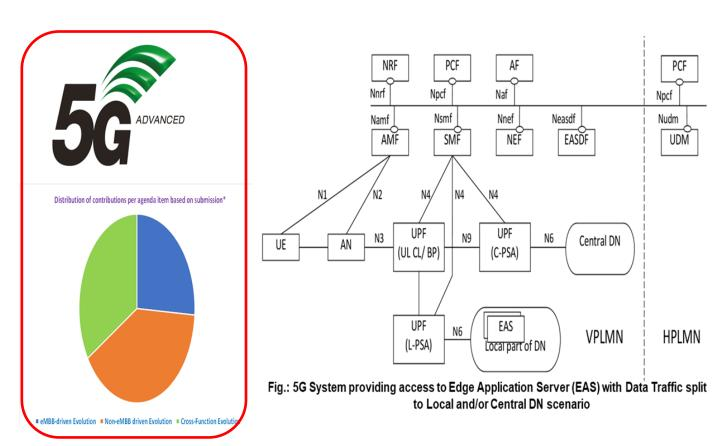


Figure 14: Relationship between ETSI ISG-MEC and 3GPP EDGEAPP architectures



General

- A first discussion in 3GPP RAN on 5G-Advanced
 - Starting from Rel-18. Official logo is shown on the right
 - 500+ submissions from ~80 different companies/organizations
 - 1200+ checked-in participants
- Careful organization and balanced discussion of topics in three agenda items, aiming for both immediate and longer-term commercial needs
 - Three agenda items:
 - eMBB (evolved Mobile BroadBand)-driven evolution;
 - Non-eMBB-driven evolution;
 - Cross-functionalities for both eMBB-driven and non-eMBB-driven evolution
 - Some stats (very coarse!) as shown on the right → generally a balanced evolution in the three directions based on the submissions





2. LF Edge Akraino Contact for future inquiries and information

Asif Mahmood Awan

Ph.D. Computer Engineering at Jeju National University, Republic of Korea,

Akraino PTL for Akraino Blueprint: MEC-based Stable Topology Prediction for Vehicular Networks

E-mail: malikasifmahmoodawan@gmail.com

